



Acoustical Smooth Board with ECOSE® Technology

Knauf Insulation Acoustical Smooth Board is a 6.0 PCF thermal and acoustical insulation product made from inorganic glass fibers preformed into boards with ECOSE Technology. The board is smooth on one side with precision cut tolerances.



Performance dashboard

Features & functionality

Provides acoustical and thermal insulation to walls and ceilings of theaters, auditoriums, office spaces, etc.

Significantly reduces noise through outstanding sound absorption

Acoustical Smooth Board with ECOSE[®] Tedchnology provides a smooth surface appearance.

Visit Knauf for more product information Acoustical Smooth Board with ECOSE® Technology

Environment & materials

Improved by:

Utilization of recycled glass

Knauf's original bio-based ECOSE® binder technology

Optimized compression packaging

Certification & rating systems:

Declare, Red List Free

Declare.

UL GREENGUARD Gold certified

UL Validated recycled content

UL Validated formaldehyde-free

Audited, European Certification Board for Mineral Wool Products exoneration process

ASTM C612; Type IA and Type IB

MasterFormat® 07 21 13 Acoustical Smooth Board Guide Spec, Technical Data Sheet For spec help, contact us or call 317 421 8727

See LCA, interpretation & rating systems

See materials, interpretation & rating systems





🗧 SM Transparency Report (EPD)™ + Material Health Overview™

EPD	LCA
3rd party verified	<
Transparency R	Report (EPD)
3rd party verified	<
Validity: 12/12/23 – 12/12/ KNA – 12122023 – 006	28
MATERIAL HEALTH	Material evaluation
Self-declared	S

This environmental product declaration (EPD) was externally verified by Harmony Environmental, LLC, according to ISO 21930:2017; UL Part A; UL Part B for Building Envelope Thermal Insulation Products; and ISO 14025:2006.

Harmony Environmental, LLC 16362 W. Briarwood Ct. Olathe, KS 66062 www.harmonyenviro.com

(913) 780-3328



SUMMARY

Reference PCR UL Part B: Building Envelope Thermal Insulation v2.0

Regions; system boundaries North America; Cradle-to-grave

Functional unit / ESL: 1 m² installed insulation material, packaging included, with thickness that gives average thermal resistance of $R_{sl} = 1m^2 \cdot K/W$ over an estimated service life (ESL) of 75 years

LCIA methodology: TRACI 2.1

LCA software; LCI database LCA for Experts v10.7; LCA for Experts 2023

In accordance with ISO 14044 and the reference PCR, this life cycle assessment was conducted by Sustainable Minds and verified by Harmony Environmental, LLC.

Public LCA:

Knauf Insulation North America and Manson Insulation Products

Knauf Insulation, Inc. One Knauf Drive Shelbyville, IN 46176 www.knaufinsulation.us 317 398 4434



LCA results & interpretation

Acoustical Smooth Board



Scope and summary



Application

Acoustical Smooth Board is a versatile product fitting for a variety of acoustical applications such as office partitions, interior panels, and sound baffles.

Functional unit

One square meter of installed insulation material, packaging included, with a thickness that gives an average thermal resistance of $R_{si} = 1m^2 \cdot K/W$ with a building service life of 75 years.

Reference service life: 75 years when installed per manufacturer's instructions **Reference flow:** 3.56 kg of product, at a thickness of 0.0320 m to achieve the functional unit. (ASTM C518)

Manufacturing data

Reporting period: January 2022 – December 2022 **Location:** Shelbyville, IN

Default installation, packaging, and disposal scenarios

At the installation site, insulation products are unpackaged and installed. Staples may be used to install board products. The potential impact of the staples is assumed to be negligible since their use is spread out over hundreds of pieces; therefore, they were not included in the model.

No material is assumed to be lost or wasted. Scraps are typically used to fill corners or crevices. Plastic packaging waste is disposed (9% to recycling, 68% to landfill, and 17% to incineration), paper-based packaging waste is disposed (68% to recycling, 20% to landfill, and 5% to incineration), and no maintenance or replacement is required over the life of the building. After removal, the insulation is assumed to be landfilled. Insulation and packaging waste are assumed to be transported 100 miles for disposal.

Material composition greater than 1% by weight

PART	MATERIAL	% WT .
Batch	Cullet	25-30%
Batch	Sand	2-5%
Batch	Borates	2-5%
Batch	Soda ash	2-5%
Batch	Feldspar	1-2%
Batch	Limestone	1-2%
Batch	Oxides	<1%
Binder	Water	20-25%
Binder	Sugars	15-20%
Binder	Additives	2-5%
Packaging	Plastic	<1%
Packaging	Cardboard	10-15%

What's causing the greatest impacts

All life cycle stages

The manufacturing stage dominates all impact categories except ozone depletion, where the raw material acquisition stage takes precedence. The energy required to melt the glass and produce the glass fibers is the largest contributor to the manufacturing stage. The impact of the raw material acquisition stage is mostly due to the batch and binder materials. The contributions to outbound transportation are caused by the use of trucks and rail transport. The only impacts associated with installation and maintenance are due to the disposal of packaging waste, which is the smallest contributor of all the stages. At the end of life, insulation is manually removed from the building and landfilled. For all products, waste is dominated by the final disposal of the product. Non-hazardous waste accounts for waste generated during manufacturing and installation.

Raw materials acquisition and transportation

The raw material acquisition stage is the second highest contributor for most impact categories, but ozone depletion potential is almost entirely generated from this stage. The raw materials acquisition stage impact is largely due to the borax, manganese oxide, and soda ash in the batch and the sugars in the binder. Third-party verified ISO 14040/44 secondary LCI data sets contribute more than 80% of the total impacts to ozone depletion.

Manufacturing stage

The manufacturing stage has the most significant contribution to all impact categories, primarily due to the energy required to melt the glass and produce the glass fibers. Since some batch ingredients significantly contribute to the respiratory effects category, they can lead to higher impact results in the raw materials acquisition stage. However, since sand and borax are melted in the oven with the other batch materials, they are not released into the air as fine particulates. Therefore, the calculated potential impacts as shown in the results tables are likely much larger than the actual impacts in the raw material acquisition stage. This implies that the manufacturing stage may have a greater share of the impact than what is displayed in the total impacts by life cycle stage.

Distribution

Outbound transportation is the third highest contributor to smog impacts.

End of life

The end-of-life impacts are largely due to landfilling of the product after it has been removed from the building and transported to a landfill. Since materials are assumed to be landfilled at the end of life rather than incinerated or reused/recycled, no materials are available for energy recovery or reuse/recycling.

Total impacts by life cycle stages [mPts/per func unit]

1.00E-01	LIFE CYCLE STAGE	MPTS/FUNC. UNIT
	Raw material acquisition	2.11E-02
8.00E-02	Manufacturing	5.84E-02
	Transportation	1.93E-03
6.00E-02 -	Installation and maintenand	e 7.17E-04
	Disposal/reuse/recycling	2.34E-03
4.00E-02 – —		ts = 8.45E-02 mPts per 75 years installed
2.00E-02 -		
0.00E+00		

Embodied carbon

Embodied carbon can be defined as the cradle-to-gate (A1-A3) global warming potential impacts. The total embodied carbon per functional unit of Acoustical Smooth Board manufactured in Shelbyville, IN is 6.07E+00 kg $CO_{2^{-}}$ eq per functional unit.

How we're making it greener

Knauf Insulation North America (KINA) is committed to providing products that conserve energy and preserve natural resources.

- Our products with ECOSE[®] Technology contain a bio-based binder adhesive instead of a fossil fuel-based binder.
- Our fiberglass contains on average over 60% recycled glass, which requires about 20% less energy required to form glass fibers, and results in about 25% reduction in embodied carbon.
- Our glass is audited by a 3rd party to ensure biosoluble chemistry from a health and safety standpoint.

See how we make it greener

LCA results

LIFE CYCLE STAGE	RAW MATERIAL ACQUISITION	MANUFACTURING	TRANSPORTATION	INSTALLATION AND MAINTENANCE	DISPOSAL/ REUSE/ RECYCLING
	(X) A1 Raw materials	(X) A3 Manufacturing	(X) A4 Distribution	(X) A5 Installation	(X) C1 Deconstruction
	(X) A2 Transportation			(X) B1 Use	(X) C2 Transportation
				(X) B2 Maintenance	(X) C3 Waste processing
				(X) B3 Repair	(X) C4 Disposal
Information modules:				(X) B4 Replacement	
Included (X) Excluded (MND)* *Module D is also excluded from this system boundary (MND).				(X) B5 Refurbishment	
				(X) B6 Operational energy use	
				(X) B7 Operational water use	
		E			

SM Single Score Learn about SM Single Score results

Impacts per 1 square meter of insulation material	2.11E-02 mPts	5.84E-02 mPts	1.93E-03 mPts	7.17E-04 mPts	2.34E-03 mPts
		Energy required to	Truck and rail	Transportation to	Transportation to

Materials or processes contributing >20%	melt the glass and	transportation used	landfill and	landfill and
	produce the glass	to transport product	landfilling of	landfilling of product
	fibers.	to building site.	packaging materials.	at end of life.

TRACI v2.1 results per functional unit (Acoustical Smooth Board - Shelbyville, IN)

LIFE CYCLE STAGE			RAW MATERIAL ACQUISITION	MANUFACTURING	TRANSPORTATION	INSTALLATION AND MAINTENANCE	DISPOSAL/ REUSE/ RECYCLING
Ecological dam	age						
Impact category	Unit						
Global warming	kg CO ₂ eq	?	2.57E-01	5.82E+00	1.04E-01	1.14E-01	1.13E-01
Ozone depletion	kg CFC-11 eq	0	3.53E-12	7.95E-13	2.33E-16	1.51E-16	3.27E-15
Acidification	kg SO₂ eq	0	4.88E-03	1.07E-02	5.36E-04	2.46E-04	4.76E-04
Eutrophication	kg N eq	?	3.84E-03	3.17E-03	4.59E-05	3.98E-05	2.92E-05
Human health o	damage Unit						
Smog	kg O₃ eq	0	5.21E-02	2.04E-01	1.84E-02	1.44E-03	9.30E-03
Respiratory effects	kg PM _{2.5} eq	0	3.46E-04	6.39E-04	2.62E-05	5.75E-06	3.21E-05
Additional environmental information							
Impact category	Unit						
Carcinogenics	CTU _h	?	9.1%	88.5%	0.2%	0.1%	2.1%
Non-carcinogenics	CTU _h	9	14.6%	79.9%	0.4%	0.2%	4.9%
Ecotoxicity	CTU _e	?	27.6%	71.2%	0.6%	0.1%	0.6%
		-					

9.59E+00

References

Fossil fuel depletion

LCA Background Report

Knauf Insulation North America and Manson Insulation Products LCA Background Report (public version), Knauf Insulation North America (KINA) 2023; developed using the TRACI v2.1 and CML impact assessment methodologies, and LCA for Experts modeling software.

0

2.41E+00

ISO 14025, "Sustainability in buildings and civil engineering works -- Core rules for environmental product declarations of construction products and services"

ISO 21930:2017 serves as the core PCR along with UL Part A.

MJ surplus

UL Part A: Life Cycle Assessment Calculation Rules and Report Requirements v4.0

March, 2022. PCR review conducted by Lindita Bushi, PhD, Chair (Athena Sustainable Materials Institute), lindita.bushi@athenasmi.org; Hugues Imbeault-Tétreault (Group AGECO); and Jack Geibig (Ecoform).

UL Part B: Building Envelope Thermal Insulation EPD Requirements, v2.0

April, 2018. PCR review conducted by Thomas Gloria, PhD, Chair (Industrial Ecology Consultants) t.gloria@industrial-ecology.com; Christoph Koffler, PhD (thinkstep); Andre Desjarlais (Oak Ridge National Laboratory).

Rating systems

1.96E-01

The intent is to reward project teams for selecting products from manufacturers who have verified improved life-cycle environmental performance.

1.64E-02

2.22E-01

LEED BD+C: New Construction | v4 - LEED v4

Building product disclosure and optimization

Environmental product declarations

O Industry-wide (generic) EPD	¹ ⁄2product
V Product-specific Type III EPD	1 product

LEED BD+C: New Construction | v4.1 - LEED v4.1

Building product disclosure and optimization

Environmental product declarations

) Industry-wide (generic) EPD	1 product

UL Environment General Program Instructions v2.4, July 2018 (available upon request)

Download PDF SM Transparency Report / EPD

SM Transparency Reports (TR) are ISO 14025 Type III environmental declarations (EPD) that enable purchasers and users to compare the potential environmental performance of products on a life cycle basis. Environmental declarations from different programs (ISO 14025) may not be comparable. Comparison of the environmental performance of products using EPD information shall be based on the product's use and impacts at the building level, and therefore EPDs may not be used for comparability purposes when not considering the building energy use phase as instructed under this PCR. Full conformance with the PCR for Building Envelope Thermal Insulation allows EPD comparability only when all stages of a life cycle have been considered. However, variations and deviations are possible. Example of variations: Different LCA software and background LCI datasets may lead to differences results for upstream or downstream of the life cycle stages declared. V Product-specific Type III EPD

(

Collaborative for High Performance Schools National Criteria

MW C5.1 – Environmental Product Declarations

Third-party certified type III EPD

2 point

Green Globes for New Construction and Sustainable Interiors

Materials and resources

VC 3.5.1.2 Path B: Prescriptive Path for Building Core and Shell

VC 3.5.2.2 and SI 4.1.2 Path B: Prescriptive Path for Interior Fit-outs

BREEAM New Construction 2018

Mat 02 - Environmental impacts from construction products

Environmental Product Declarations (EPD)

O Industry-average EPD	.5 point
Multi-product specific EPD	.75 points
Product-specific EPD	1 point



SM Transparency Report (EPD)™ + Material Health Overview™

EPD	LCA
3rd party verified	S
Transparency F	Report (EPD)
3rd party verified	S
Validity: 12/12/23 – 12/12 KNA – 12122023 – 006	/28
MATERIAL HEALTH	Material evaluation
Self-declared	<

This environmental product declaration (EPD) was externally verified by Harmony Environmental, LLC, according to ISO 21930:2017; UL Part A; UL Part B for Building Envelope Thermal Insulation Products; and ISO 14025:2006.

Harmony Environmental, LLC 16362 W. Briarwood Ct. Olathe, KS 66062

(913) 780-3328

15/700-5520



SUMMARY

Reference PCR UL Part B: Building Envelope Thermal Insulation v2 0

Regions; system boundaries North America; Cradle-to-grave

Functional unit / ESL: 1 m² installed insulation material, packaging included, with thickness that gives average thermal resistance of $R_{SI} = 1m^2 \cdot K/W$ over an estimated service life (ESL) of 75 years

LCIA methodology: TRACI 2.1

LCA software; LCI database LCA for Experts v10.7; LCA for Experts 2023

In accordance with ISO 14044 and the reference PCR, this life cycle assessment was conducted by Sustainable Minds and verified by Harmony Environmental, LLC.

Public LCA: Knauf Insulation North Ame Knauf Insulation, Inc. One Knauf Drive Shelbyville, IN 46176 www.knaufinsulation.us 317 398 4434



EPD additional content

helbyville. IN

EPD additional content

Material healt

Data

Background This product-specific plant-specific declaration was created by collecting production data from the Shelbyville, IN production location. Secondary data sources include those available in LCA for Experts 2023 databases.

Allocation The PCR prescribes where and how allocation occurs. Since only facility-level data were available, allocation among the facilities' other coproducts was necessary to determine the input and output flows associated with the product. Allocation of batch materials and energy was done on a product output mass basis, binder materials were allocated based on the mass calculated from the bill of materials and binder formulations, facers were allocated based on product area, and packaging was allocated based on mass per package of product. Allocation of transportation was based on either weight or volume, depending on which was found to restrict the amount of cargo; the limiting factor was used in allocating transportation.

Cut-off criteria for the inclusion of mass and energy flows are 1% of renewable primary resource (energy) usage, 1% nonrenewable primary resource (energy) usage, 1% of the total mass input of that unit process, and 1% of environmental impacts. The total of neglected input flows per module does not exceed 5% of energy usage, mass, and environmental impacts. The only exceptions to these criteria are substances with hazardous and toxic properties, which must be listed even when the given process unit is under the cut-off criterion of 1% of the total mass. No known flows are deliberately excluded from this declaration; therefore, these criteria have been met. Biogenic carbon is included in reported results.

Quality Temporal and technological representativeness are considered to be high. Geographical representativeness is considered to be high. All relevant process steps for the product system were considered and modeled. The process chain is considered sufficiently complete with regards to the goal and scope of this study. The product system was checked for mass balance and completeness of the inventory. Capital goods were excluded since they are assumed not to significantly affect the conclusions of the LCA. Otherwise, no data were knowingly omitted. For more information on data quality, see the LCA background report.

LCIA impact factors required by the PCR are global warming, ozone depletion, acidification, eutrophication, smog, and fossil fuel depletion; "These six impact categories are globally deemed mature enough to be included in Type III environmental declarations. Other categories are being developed and defined and LCA should continue making advances in their development. However, the EPD users shall not use additional measures for comparative purposes."

Scenarios and additional technical information

PARAMETER	VALUE	UNIT			
Transport to the building site [A4]					
Vehicle type	Truck and trailer	-			
Fuel type	Diesel	-			
Average distance from manufacturing to installation site	161	km			
Capacity utilization	27	%			
Gross density	96.1	kg/m³			
Capacity utilization volume factor	1	-			

Acoustical Smooth Board

Installation into the building [A5]			
Mass of plastic packaging waste	0.000557	kg	
Biogenic carbon content of packaging	0.751	kg CO ₂	

End of life [C1-C4]

Assumptions for scenario development	Following manual removal of the insulation, it was assumed to be transported 100 miles to disposal. The PCR prescribes that 100% of the insulation is sent to landfill, where no prior waste processing is required.		
Collection process	Collected with mixed construction waste	3.08 kg	
Disposal	Product for final deposition in landfill	3.08 kg	

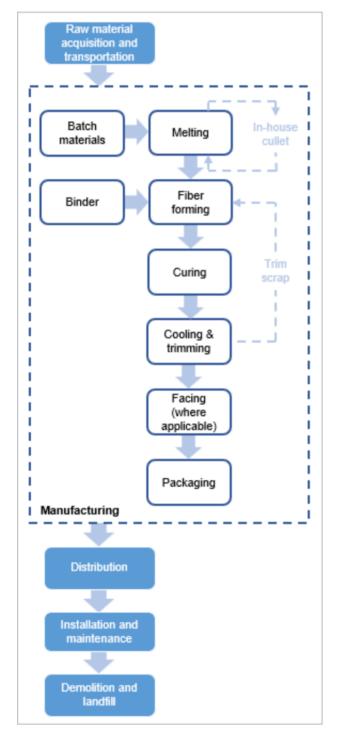
Technical properties

Dimensions/quantities delivered to installation site

Acoustical Smooth Board is sold in sheets. One set of sheets contains 42 pieces of the product separated by cardboard sheets, protected by cardboard corner protectors and wrapped in stretch wrap. The dimensions for each piece of the product are 1" thick, 49" in width, and 97" in length.

ASTM or ANSI product





specification	ASTM C612; Type IA and Type IB
Corrosion	ASTM C1617; Pass
Odor Emission	ASTM C1304; Pass
Water vapor sorption (by weight)	ASTM C1104; Less than 5%
Shrinkage	ASTM C356; Less than 0.3%
Mold growth	ASTM C1338; Pass
Surface burning characteristics (flame spread/smoke developed)	ASTM E84, UL 723; UL Classified FHC 25/50

Major system boundary exclusions

- Capital goods and infrastructure; maintenance of operation and support equipment;
- Manufacture & transport of packaging materials not associated with final product;
- Human labor and employee transport;
- Building operational energy and water use not associated with final product.

Major assumptions and limitations

- Due to the nature of fiberglass insulation, it is anticipated that it will last for the lifetime of the building, so the reference service life (RSL) is considered to be the same as the building estimated service life (ESL) of 75 years.
- Generic data sets used for material inputs, transport, and waste processing are considered good quality, but actual impacts from material suppliers, transport carriers, and local waste processing may vary.
- The impact assessment methodology categories do not represent all possible environmental impact categories.
- Characterization factors used within the impact assessment methodology may contain varying levels of uncertainty.
- LCA results are relative expressions and do not predict impacts on category endpoints, the exceeding of thresholds, safety margins or risks.

Acoustical Smooth Board produced in Shelbyville, IN: LCIA results, resource use, output and waste flows, and carbon emissions & removals per functional unit

Parameter	Unit	A1-A3	A4	A5	B1-B7	C1	C2	C3	C4	Total
LCIA results										
Global warming	kg CO₂eq	6.07E+00	1.04E-01	1.14E-01	0	0	4.93E-02	0	6.42E-02	6.40E+00
Ozone depletion	kg CFC-11 eq	4.33E-12	2.33E-16	1.51E-16	0	0	1.10E-16	0	3.16E-15	4.33E-12
Acidification	kg SO2 eq	1.56E-02	5.36E-04	2.46E-04	0	0	1.35E-04	0	3.41E-04	1.69E-02
Eutrophication	kg N eq	7.02E-03	4.59E-05	3.98E-05	0	0	1.43E-05	0	1.49E-05	7.13E-03
Smog	kg O₃eq	2.56E-01	1.84E-02	1.44E-03	0	0	3.08E-03	0	6.22E-03	2.85E-01
Respiratory effects	kg PM2.5 eq	9.85E-04	2.62E-05	5.75E-06	0	0	5.79E-06	0	2.63E-05	1.05E-03
Additional environmental informat	ion									
Carcinogenics	CTUh	97.6%	0.2%	0.1%	0.0%	0.0%	0.1%	0.0%	2.0%	100.0%
Non-carcinogenics	CTUh	94.5%	0.4%	0.2%	0.0%	0.0%	0.2%	0.0%	4.7%	100.0%
Ecotoxicity	CTUe	98.7%	0.6%	0.1%	0.0%	0.0%	0.3%	0.0%	0.3%	100.0%
Fossil fuel depletion	MJ surplus	1.20E+01	1.96E-01	1.64E-02	0	0	9.25E-02	0	1.29E-01	1.24E+01
Resource use indicators										
Renewable primary energy used as energy carrier (fuel)	MJ, LHV	5.02E+01	5.76E-02	8.36E-03	0	0	2.72E-02	0	1.20E-01	5.04E+01
Renewable primary resources with energy content used as material	MJ, LHV	1.70E-07	-4.76E-12	8.77E-13	0	0	-2.25E-12	0	2.40E-11	1.70E-07
Non-renewable primary resources used as an energy carrier (fuel)	MJ, LHV	1.34E+02	1.48E+00	1.28E-01	0	0	6.98E-01	0	1.03E+00	1.37E+02
Non-renewable primary resources with energy content used as material	MJ, LHV	1.39E-06	5.89E-09	4.43E-10	0	0	2.78E-09	0	2.56E-09	1.40E-06
Secondary materials	kg	8.65E-01	0.00E+00	0.00E+00	0	0	0.00E+00	0	0.00E+00	8.65E-01
Renewable secondary fuels	MJ, LHV	0.00E+00	0.00E+00	0.00E+00	0	0	0.00E+00	0	0.00E+00	0.00E+00
Non-renewable secondary fuels	MJ, LHV	0.00E+00	0.00E+00	0.00E+00	0	0	0.00E+00	0	0.00E+00	0.00E+00
Recovered energy	MJ, LHV	0.00E+00	0.00E+00	0.00E+00	0	0	0.00E+00	0	0.00E+00	0.00E+00
Use of net fresh water resources	m ³	2.63E+00	2.00E-04	9.77E-05	0	0	9.45E-05	0	1.27E-04	2.63E+00
Abiotic depletion potential, fossil	MJ, LHV	1.07E+02	1.47E+00	1.25E-01	0	0	6.94E-01	0	9.96E-01	1.11E+02
Output flows and waste category i	ndicators									
Hazardous waste disposed	kg	0.00E+00	0.00E+00	0.00E+00	0	0	0.00E+00	0	0.00E+00	0.00E+00
Non-hazardous waste disposed	kg	4.83E-01	0.00E+00	9.78E-02	0	0	0.00E+00	0	3.07E+00	3.65E+00
High-level radioactive waste	kg	9.29E-06	4.30E-09	1.19E-09	0	0	2.03E-09	0	1.27E-08	9.31E-06
Intermediate- and low-level radioactive waste, conditioned, to final repository	kg	9.04E-03	3.63E-06	1.02E-06	0	0	1.71E-06	0	1.14E-05	9.06E-03
Components for re-use	kg	0.00E+00	0.00E+00	0.00E+00	0	0	0.00E+00	0	0.00E+00	0.00E+00
Materials for recycling	kg	0.00E+00	0.00E+00	3.59E-01	0	0	0.00E+00	0	0.00E+00	3.59E-01
Materials for energy recovery	kg	0.00E+00	0.00E+00	0.00E+00	0	0	0.00E+00	0	0.00E+00	0.00E+00
Exported energy	MJ, LHV	0.00E+00	0.00E+00	0.00E+00	0	0	0.00E+00	0	0.00E+00	0.00E+00
Carbon emissions and removals										
Biogenic carbon removal from product	kg CO ₂	1.80E+00	0.00E+00	0.00E+00	0	0	0.00E+00	0	0.00E+00	1.80E+00
Biogenic carbon emission from product	kg CO ₂	6.56E-01	0.00E+00	0.00E+00	0	0	0.00E+00	0	5.28E-03	6.61E-01
Biogenic carbon removal from packaging	kg CO ₂	9.15E-01	0.00E+00	0.00E+00	0	0	0.00E+00	0	0.00E+00	9.15E-01
Biogenic carbon emission from packaging	kg CO ₂	0.00E+00	0.00E+00	2.06E-02	0	0	0.00E+00	0	0.00E+00	2.06E-02
Biogenic carbon emission from combustion of waste	kg CO ₂	0.00E+00	0.00E+00	3.28E-02	0	0	0.00E+00	0	0.00E+00	3.28E-02
Calcination carbon emissions	kg CO ₂	0.00E+00	0.00E+00	0.00E+00	0	0	0.00E+00	0	0.00E+00	0.00E+00
Carbonation carbon removals Carbon emissions from combustion of waste from non renewable sources used in production processes	kg CO₂ kg CO₂	0.00E+00 0.00E+00	0.00E+00 0.00E+00	0.00E+00 0.00E+00	0	0	0.00E+00 0.00E+00	0	0.00E+00 0.00E+00	0.00E+00
+ Carbon emissions from combustion of waste from renewable sources used in production processes		0.002100	0.002+00	0.000	U	0	0.000-000	0	0.000	0.002100



SM Transparency Report (EPD)™ + Material Health Overview™

EPD	LCA
3rd party verified	♥
Transparency	Report (EPD)
3rd party verified	<
Validity: 12/12/23 – 12/12 KNA – 12122023 – 006	2/28
MATERIAL HEALTH	Material evaluation
Self-declared	

This environmental product declaration (EPD) was externally verified by Harmony Environmental, LLC, according to ISO 21930:2017; UL Part A; UL Part B for Building Envelope Thermal Insulation Products; and ISO 14025:2006.

Harmony Environmental, LLC 16362 W. Briarwood Ct. Olathe, KS 66062 www.harmonyenviro.com (913) 780-3328



SUMMARY

Reference PCR UL Part B: Building Envelope Thermal Insulation v2.0

Regions; system boundaries North America; Cradle-to-grave

Functional unit / ESL: 1 m² installed insulation material, packaging included, with thickness that gives average thermal resistance of $R_{si} = 1m^2 \cdot K/W$ over an estimated service life (ESL) of 75 years

LCIA methodology: TRACI 2.1

LCA software; LCI database LCA for Experts v10.7; LCA for Experts 2023

In accordance with ISO 14044 and the reference PCR, this life cycle assessment was conducted by Sustainable Minds and verified by Harmony Environmental, LLC.

Public LCA:

Knauf Insulation North America and Manson Insulation Products

Knauf Insulation, Inc. One Knauf Drive Shelbyville, IN 46176 www.knaufinsulation.u 317 398 4434



LCA & material health results & interpretation

Acoustical Smooth Board

Shelbyville, IN

PD additional cont

Material health

Evaluation programs

Declare

Declare labels are issued to products disclosing ingredient inventory, sourcing and end of life options. Declare labels are based on the Manufacturers Guide to Declare, administered by the International Living Future Institute.

How it works

Material ingredients are inventoried and screened against the Living Building Challenge (LBC) Red List which represents the 'worst in class' materials, chemicals, and elements known to pose serious risks to human health and the greater ecosystem.

Assessment scope and results

Declare[™]

Inventory threshold: 100ppm

Declare level:

The Declare product database and label are used to select products that meet the LBC's stringent materials requirements, streamlining the materials specification and certification process. LBC Red List Free
 LBC Red List Approved
 Declared

Click the label to see the full declaration.

Acoustical Smooth Board



Acoustical Board Smooth Knauf Insulation

Final Assembly: Shelbyville, Indiana, USA Life Expectancy: Life of structure Year(s) End of Life Options: Salvageable/Reusable in its Entirety, Landfill (100%) EU CoC Screened: Does Not Contain

Ingredients:

Glass, oxide, chemicals; Syrups, hydrolyzed starch; Silane; Undisclosed (< 1%)¹

What's in this product and why

Declare level

ECOSE® Technology have no Red List chemicals. The Red List is a list of chemicals that are not allowed in Living Building Challenge buildings. Being Red List free is our design benchmark at Knauf Insulation North America (KINA). KINA products utilize a bio-based binder chemistry derived from corn that is formaldehyde-free and more interior friendly than phenol-formaldehyde (P/F) systems. This technology transformed the industry, moving away from P/F systems and toward bio-based binder adhesive systems.

ECOSE[®] Technology avoids the 800+ chemicals of the Living Building

Challenge Red List. This is primarily because of its bio-based binder adhesive chemistry which is based on dextrose or high fructose corn syrup, instead of phenol-formaldehyde, which is a chemical of concern on the Red List. Our ECOSE® binder allows KINA products to be validated by the UL Environment as formaldehyde-free.

What's in the product and why

Knauf Insulation North America (KINA) led the industry in bio-based development to avoid phenol and formaldehyde in our processes beginning in 2008. This development was likely the largest green chemistry disruption in our industry. Today, our competitors have followed or are striving to meet this benchmark.

The primary ingredient in KINA fiberglass products is recycled glass. While recycled content may vary, on average it is currently greater than 60% by weight. The second largest content is silica sand. The third largest ingredient is corn-based syrup (dextrose or fructose). As a result of using plant-based binders, the VOC profile of this product is very interior friendly.

Where it goes at the end of its life

We ensure our glass formulations have no serious health concerns by allowing our processes to be audited to meet European Certification Board (EUCEB) biosolubility requirements.

How we're making it healthier

Knauf Insulation North America (KINA) engages very closely with its vendors to eliminate and avoid chemicals of concern.

- KINA leads the fiberglass industry in the most Red List Free products.
- KINA products are certified for indoor air quality and meet the most stringent emission requirements from UL Environment through the Greenguard certification program.



• KINA products are Certified Formaldehyde Free by UL Environment.

See how we make it greener

References

Declare

ACOUSTICAL BOARD SMOOTH

Manufacturer's Guide to Declare

A comprehensive guide providing information about the program, the assessment methodology, how to submit material data to obtain a Declare label and how they are used to meet the Health & Happiness and Materials Petals of the Living Building Challenge.

Rating systems

LEED BD+C: New Construction | v4 - LEED v4 Building product disclosure and optimization Material Ingredients

Credit value options		1 product each
1. Reporting	2. Optimization	3. Supply Chain Optimization

LEED BD+C: New Construction | v4.1 - LEED v4.1 Materials and resources

Material Ingredients

Credit value options		1 product each
🔮 1. Reporting	2. Optimization	O 3. Supply Chain Optimization
Living Buildin Materials peta	g Challenge als imperatives	
🔵 10. Red List Free	🔮 12. Responsible Indu	stry 🔿 13. Living Economy Sourcing
WELL Building Air and Mind I		
SX07 Materials Tra	nsparency	
X08 Materials Op	timization	
Criteria	for High Perfor	mance Schools National
Verformance App	roach	2 points
V Prescriptive Appro	oach	2 points



SM Transparency Report (EPD)[™] + Material Health Overview[™]

EPD	LCA
3rd party verified	<
Transparency	Report (EPD)
3rd party verified	<
Validity: 12/12/23 – 12/12 KNA – 12122023 – 006	2/28
MATERIAL HEALTH	Material evaluation

MATERIAL HEALTH	Materia evaluatio
Self-declared	♥

This environmental product declaration (EPD) was externally verified by Harmony Environmental, LLC, according to ISO 21930:2017; UL Part A; UL Part B for Building Envelope Thermal Insulation Products; and ISO 14025:2006.

Harmony Environmental, LLC 16362 W. Briarwood Ct. Olathe, KS 66062 www.harmonyenviro.com

(913) 780-3328

Harmony Environmental, LLC Management • Analysis • Communication Beyond Sustainability, Striving for Harmony

SUMMARY

Reference PCR UL Part B: Building Envelope Thermal Insulation v2.0

Regions; system boundaries North America; Cradle-to-grave

Functional unit / ESL: 1 m² installed insulation material, packaging included, with thickness that gives average thermal resistance of $R_{sl} = 1m^2 \cdot K/W$ over an estimated service life (ESL) of 75 years

LCIA methodology: TRACI 2.1

LCA software; LCI database LCA for Experts v10.7; LCA for Experts 2023

In accordance with ISO 14044 and the reference PCR, this life cycle assessment was conducted by Sustainable Minds and verified by Harmony Environmental, LLC.

Public LCA: Knauf Insulation North America and Manson Insulation Products Knauf Insulation, Inc. One Knauf Drive Shelbyville, IN 46176 www.knaufinsulation.u 317 398 4434

How we make it greener

Acoustical Smooth Board

Collapse all

RAW MATERIALS ACQUISITION



Utilize recycled content

By leveraging recycled content, we reduce the energy required to form glass fibers.

We use about 10 railcars of recycled glass per day.



MANUFACTURING

Lead green chemistry efforts

Following the launch of our ECOSE® Technology in 2008, we had transformed most of our products and processes to this new technology. Using our bio-based ECOSE® Technology has removed phenol and formaldehyde from our stack emissions. This initiative not only established Knauf Insulation North America in a leadership position, but it had a transformative impact on our industry in general.

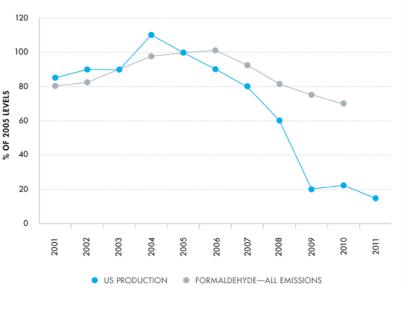


Reduce scrap generation and energy consumption

Continuous improvement is the methodology we utilize to engage the entire Knauf team in our manufacturing excellence and sustainability journey.

Knauf Insulation, comprised of Knauf Insulation North America (KINA) and Knauf Insulation Europe, Middle East, Asia, Asia Pacific (KI EMEA & APAC), share an overall global certification for ISO 45001 Health & Safety, ISO 14001 Environmental, ISO 50001 Energy, and ISO 9001 Quality through a third-party Certification Body.

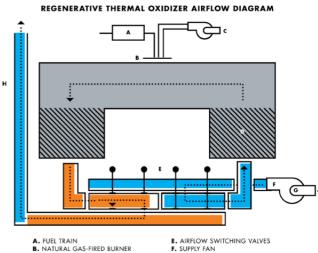




Our Continuous Improvement Program, with all its tools and systems associated with it, provide a formal process where we are constantly monitoring our manufacturing and sustainability Key Performance Indicators (KPIs) with an eye towards improvement. This Continuous Improvement centric management system has proven to be effective in improving our sustainability by reducing scrap generation and energy consumption.

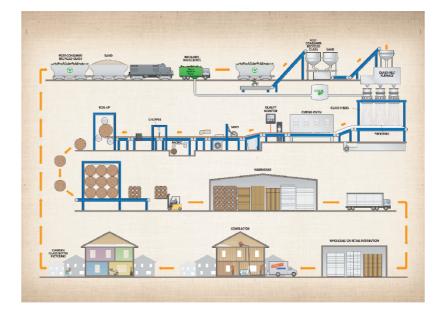
Green manufacturing Processes

Regenerative thermal oxidizers We use regenerative thermal oxidizers (RTO) to capture and recycle much of the energy we use to cure our products. RTO is equipment used for the treatment of exhaust air. Our ovens exhaust into a ceramic heat exchange media to capture and reuse the heat in the exhausted air. Therefore, the amount of energy required to cure our product is reduced substantially.



A. FUEL TRAIN
B. NATURAL GAS-FIRED BURNER
C. COMBUSTION BLOWER
D. HEAT EXCHANGE MEDIA

G. PROCESS EXHAUST INLET H. EXHAUST TO ATMOSPHERE




TRANSPORTATION



Leverage compression packaging

Glass is a high modulus material, which helps to facilitate compression packaging. We compress our insulation to fit up to five times more product on every truck, thereby reducing the amount of deliveries that need to be made, which saves time and emissions from transportation.







Be confident in glass fiber's safety

In the past, a label regarding the carcinogenic potential of insulation made from glass fibers was required on all packaging. Following forty years of research, fiberglass has been exonerated entirely. Our fiberglass is comprised of fibers that are biosoluble, meaning that the fibers dissolve in the body in a short period of time and exit the body with normal bodily functions. The scrutiny fiberglass has undergone is now seen as proof of its safety.

Meet and exceed green standards

GREENGUARD certified On the forefront of indoor air quality, Knauf Insulation North America had the first GREENGUARD certified product in 2002. This achievement led us to understand the impact our formaldehyde-free products could have on the indoor environment. The formaldehyde-free claim is third party validated by UL Environment.

3rd Party UL Environmental Claim Validation states that Knauf Insulation products manufactured in North America contain an average of 61% recycled content, consisting of 20% post-consumer and 41% pre-consumer recycled glass.

EUCEB tested Glass fiber is a widely studied building material. All of our processes and formulations are voluntarily third-party audited for compliance with the health and safety exoneration criteria for glass and rock based fiber through the European Certification Board for Mineral Wool Products (EUCEB) exoneration process. This guarantees the formulations are biosoluble and pose no health concerns. Having over 35 years of research behind its safety, fiberglass products have been thoroughly evaluated and therefore we believe it is one of the safest building materials available today.



Green building rating systems

Our products offer a vast array of potential credits for major green building rating systems, including: WELL, LEED v4, International Green Construction Code, Green Guide for Heath Care, NAHB Green Building Standard, and more.

Visit the green building rating systems page to see all the credits you can earn using Manson and Knauf Insulation products

Green building rating system credits

Find out all the credits you can earn with Knauf products.

Learn more

DISPOSAL



Promote Recycling

By taking a comprehensive approach of the benefits of recycling, Knauf Insulation North America advocates and promotes local recycling initiatives as well as actively participates in state and local government policy development. In addition, as a member of the North American Insulation Manufacturers Association (NAIMA) and Glass Recycling Coalition (GRC), we encourage regulatory and legislative initiatives that focus on glass recycling infrastructure deployment to increase the availability of post-consumer recycled glass.





SM Transparency Report (EPD)™ + Material Health Overview™

EPD	LCA
3rd party verified	♥
Transparency Repo	ort (EPD)
3rd party verified	♥
Validity: 12/12/23 – 12/12/28 KNA – 12122023 – 006	

MATERIAL HEALTH	Materia evaluatio
Self-declared	♥

This environmental product declaration (EPD) was externally verified by Harmony Environmental, LLC, according to ISO 21930:2017; UL Part A; UL Part B for Building **Envelope Thermal Insulation** Products; and ISO 14025:2006.

Harmony Environmental, LLC 16362 W. Briarwood Ct. Olathe, KS 66062

(913) 780-3328



SUMMARY

Reference PCR

Regions; system boundaries North America; Cradle-to-grave

Functional unit / ESL: 1 m^2 installed insulation material, packaging included, with thickness that gives average thermal resistance of $R_{s_1} = 1m^2 \cdot K/W$ over an estimated service life (ESL) of 75 years

LCIA methodology: TRACI 2.1

LCA software; LCI database LCA for Experts v10.7; LCA for Experts 2023

In accordance with ISO 14044 and the reference PCR, this life cycle assessment was conducted by Sustainable Minds and verified by Harmony Environmental, LLC.

Public LCA:

Knauf Insulation, Inc. One Knauf Drive Shelbyville, IN 46176 317 398 4434